

11. Forum Elektromobilität Schleswig-Holstein "Baukasten für integrierte 4 Q MPU"

Henning Brodersen, Director Technology, MOTEG GmbH





LOCATION



Flensburg, Germany



Handewitt, Germany



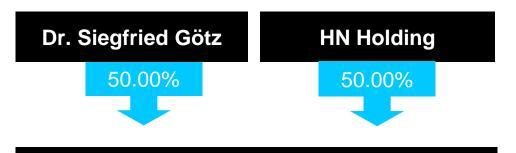




MOTEG SHAREHOLDER STRUCTURE

Shareholders combine required skills

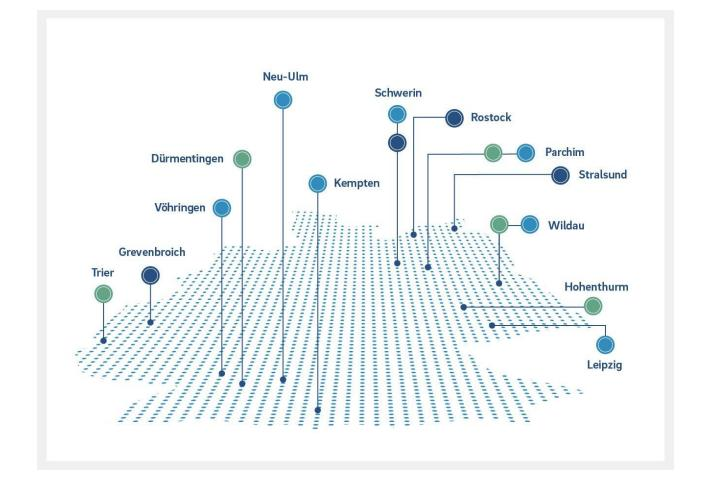
- **Dr. Götz**: Accomplished product & process expert
- **HN Holding**: Scaling and mass production expert



MOTEG Shareholding

HN-HOLDING

- A total of approx. 1300 employees
- Planned turnover for 2021 approx. 175 Million €
- Equity HN Holding almost 50 million €, other holding approx. 14 million € Equity
- Working areas are hydraulics, industrial services, mechanical engineering, real estate
- Distributed over the entire federal territory
- Competence in acquisition and integration





COMPANY PROFILE MARKET SEGMENTS

AUTOMOTIVE AVIATION

TECHNOLOGY DRIVER





MOTEG develops and produces electric drives with highest efficiency, lowest weight, smallest dimensions, lowest noise and reasonable costs **for the mobility market.** Main focus are the segments of "On-Highway" and "Off-Highway" utility vehicles and Aerospace.





REFERENCE PROJECTS LEADING ENGINEER KNOWLEDGE

MERCEDES VINCORION AIRBUS HELICOPTERS







e-motor development

done for S-class
"Magic Body Control",
SOP in 2018

e-motor development

and manufacturing for rescue hoist for helicopter SOP 2024 at MOTEG

e-motor for helicopter

pitch-adjustment main rotor (development ongoing)





CURRENT PRODUCT PORTFOLIO ELECTRIC ENGINES & AUXILIARIES

eMOBILITY SOLUTIONS





With the next generation of intelligent drive systems MOTEG supplies main systems for the efficient electrification of commercial vehicles/machines and aviation.

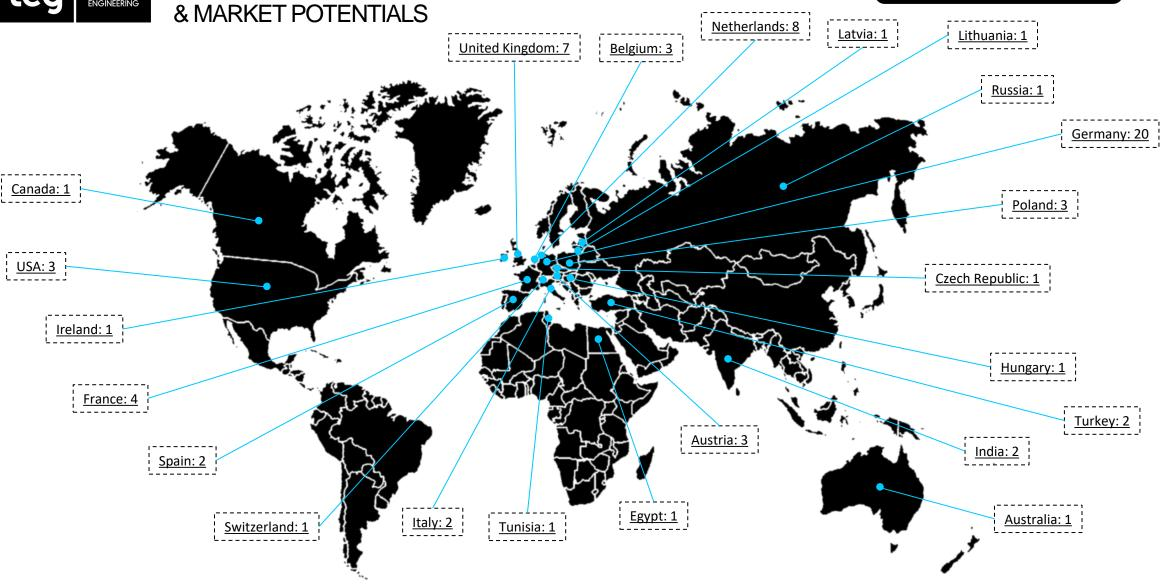


STEERING PUMP



CUSTOMER OVERVIEW

Worldwide Customers: 80+ State: Q4 2023





Transitioning an electrohydraulic product from "on-highway" to "off-highway"

Customer wishes:

- Improved leak tightness
- No water cooling
- Size reduction
- Constant efficiency over lifetime and "drive by wire ready"

Solutions:

- Motor/Pump Integration→ No shaft seeling
- Internal cooling through hydraulic oil
- Increase of operational speed
- Switch from external to internal 4Q-gear pump



VX Product Family Target



A fully integrated, modular line of electrohydraulic drive units

Purpose designed for mobile and off-highway applications

Sets a new standard for


- Efficiency
- Power Density
- Sound
- Robustness







Downsizing for Performance



VX Next Generation Product Family

- New, fully compensated internal gear unit high efficiency, sound optimised, wide speed range
- New, permanently excited synchronous motor high efficiency, compact size, effective sleeve cooling
- 1, 2 or 4 Quadrant operation
- Enables a broad range of application solutions including Performance Level d & e (ISO13849)






VX - A symbiosis of internal gear unit and permanent magnet motor



- 1) Internal gear pump fully compensated, bi-directional, high speed, sound optimised
- 2) Optional 1Q/2Q or 4Q porting end or side ported
- 3) Permanent magnet motor HV or LV coil
- 4) Connector options: plug or flying leads
- 5) Integrated cooling by work fluid
- 6) Through shaft with no internal sealing
- 7) Speed encoder option
- 8) Space for optional valve and sensor integration
- 9) Modular housing concept





New Generation Sizing for Better Integration



Space claim **MPSINTEGRA VX** compared to state-of-the-art drive unit

- Small diameter by high speed motor
- Short pump more flow from less cc
- No connection flange & coupling
- Combined flow path output & cooling



VX Product Family Structure (Preliminary)



| Class | supply voltage | nominal power | pump displ. | motor dimension | nominal flow | nominal pressure | mode of operation | Connections | control options | customizing options |
|-------|-----------------------------------|------------------|-------------------------------|-----------------------|---------------------------|-------------------------------|----------------------|--------------------------------|--------------------|--|
| A | 325+ V (HV) 48 96 V (LV) | 1 4 kW | 4 sizes 1.0 4.0 cc/rev | 4 sizes 010 040 | in 10 32 litres/min | tial scope 280 bar (MP) | | flanges connectors ports | valves sensors | i.e. multiple units tank integration cylinder attached control manifold special voltage pressure increase |
| В | | 6 18 kW | 4 sizes 5.4 10.9 cc/rev | 3 sizes 060 180 | 38 76 litres/min | | 1Q/2Q 4Q | flanges connectors ports | | |
| С | 325+ V (HV) | 20 60 kW | Choice C | Choice C | Choice C | 350 bar (HP) | | flanges connectors ports | | etc. |

energy efficient – space saving – pleasant sound - durable





Disclaimer

This presentation has been prepared solely for your information and we make no representations to its suitability for your purposes. The recipient is responsible for satisfying itself as to the accuracy and completeness of the information contained herein. We accept no responsibility nor liability for any loss that may arise from any use of this document or in connection with it.

This presentation is provided to you on a strictly confidential basis and may not be copied or distributed in whole or part to any other person. This information does not constitute an offer and is subject to further discussion and documentation.

© 2023 MOTEG GmbH |



11. Forum Elektromobilität Schleswig-Holstein

"Baukasten für integrierte 4 Q MPU"

29. November 2023

Contact: Henning Brodersen (Director Technology)

MOTEG GmbH

Alter Kirchenweg 87

24983 Handewitt

Mobile: +49 (0) 151 163 697 85

Mail: henning.brodersen@moteg.de

Web: www.moteg.de

